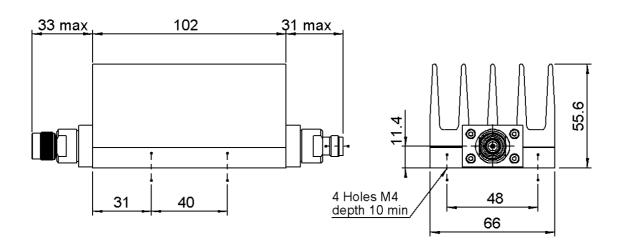
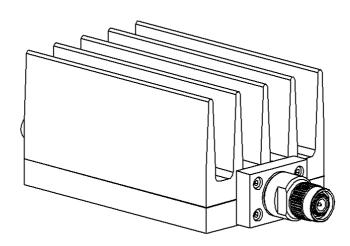
TNC ATTENUATOR 10 DB 2 GHZ 50/80W

R417.910.128Series: **ATTENUATOR**





All dimensions are in mm.



COMPONENTS	MATERIALS	PLATING(μm)
BODY MALE CENTER CONTACT FEMALE CENTER CONTACT OUTER CONTACT	STAINLESS STEEL BERYLLIUM COPPER BERYLLIUM COPPER	PASSIVATION GOLD 1.3 OVER NICKEL2 GOLD 1.3 OVER NICKEL2
INSULATOR GASKET SUBSTRATE RESISTOR OTHERS PARTS	PTFE SILICONE RUBBER ALUMINA THICK FILM ALUMINIUM	BLACK PAINTING

Issue: 0843 A

In the effort to improve our products, we reserve the right to make changes judged to be necessary.



TNC ATTENUATOR 10 DB 2 GHZ 50/80W

R417.910.128

Series: ATTENUATOR

ELECTRICAL CHARACTERISTICS

Frequency (GHz)	DC - 1	1 - 2
V.S.W.R (≤)	1.10	1.25
Deviation(±dB)	1.0	1.0

Operating Frequency Range	DC - 2	GHz
Impedance	50	Ω
Nominal Attenuation	10	dB
Peak power at 25°C (1µs, 1‰)	5000	W
Average power at 25°C	50	W (Free Air Cooled)
	80	W (Conduction Cooled)
For conduction cooling, a plate 1000 cm2 x 3 mm(156 sq in*1/8) min, is required		

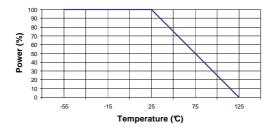
MECHANICAL CHARACTERISTICS

Connectors	TNC	Male Female	MIL-C 39012
Weight	615,2000 g		

ENVIRONMENTAL CHARACTERISTICS

Operating temperature range	-55 /+125 °C
Storage temperature range	-55 /+125 °C

Power derating Versus temperature



SPECIFICATION

OTHER CHARACTERISTICS

